# Using Shiny to track winter pressures in the UK National Health Service (NHS)

Fiona Grimm, Sarah Deeny

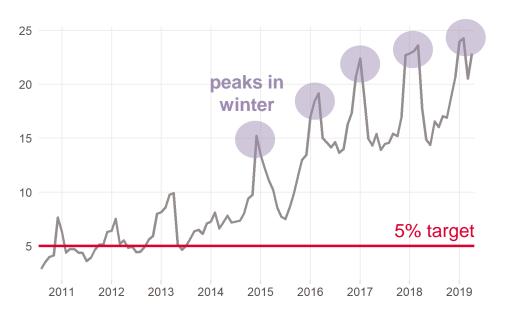
useR! 2019 Toulouse





## Winter is a challenging time for the NHS

#### Emergency care waiting time > 4 hours (%)







# Tracking data on NHS winter pressures





# Tracking data on NHS winter pressures







#### **Throughout**

Promoting the use of R in the NHS



#### This winter

\*Shiny\* NHS Winter Tracker





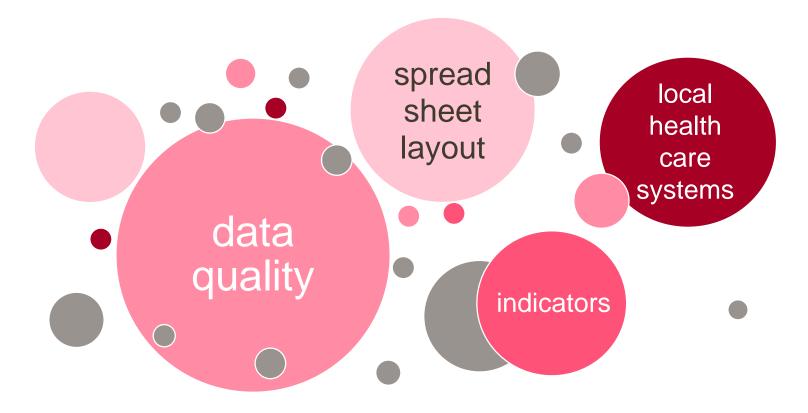
#### Last winter

An R workflow for analysis & visualisation

# **Before**Copy & paste

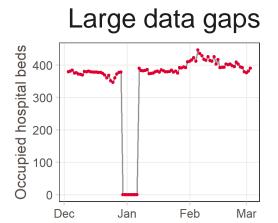


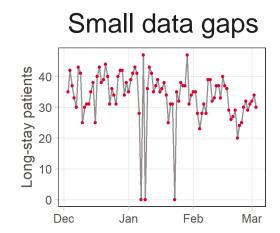
# Challenges: things change all the time

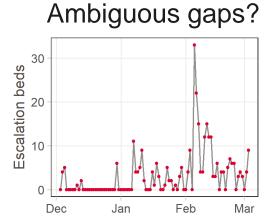




# Challenges: missing or not?









Cleaning


Interpretability



# Challenges: missing or not?







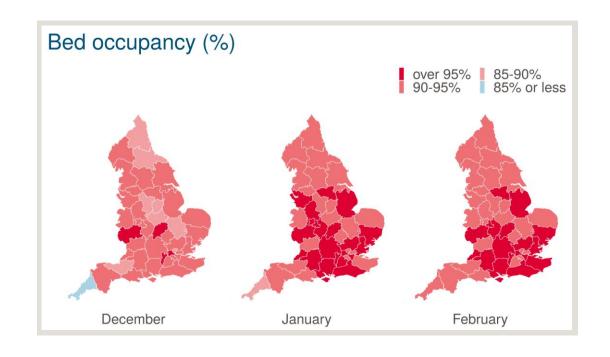
Cleaning

Interpretability



## Our workflow








## Our workflow

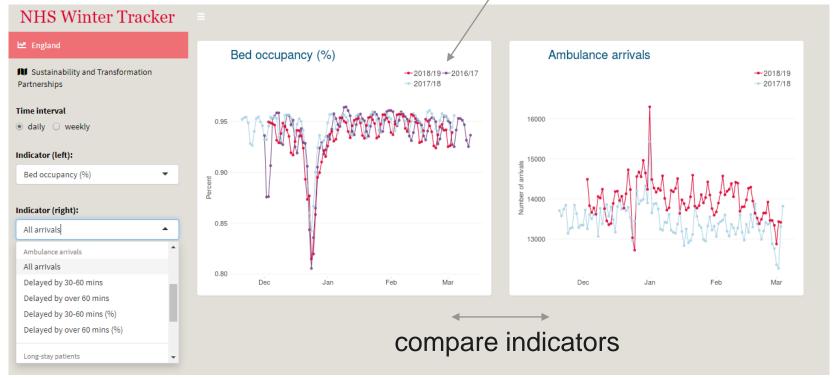






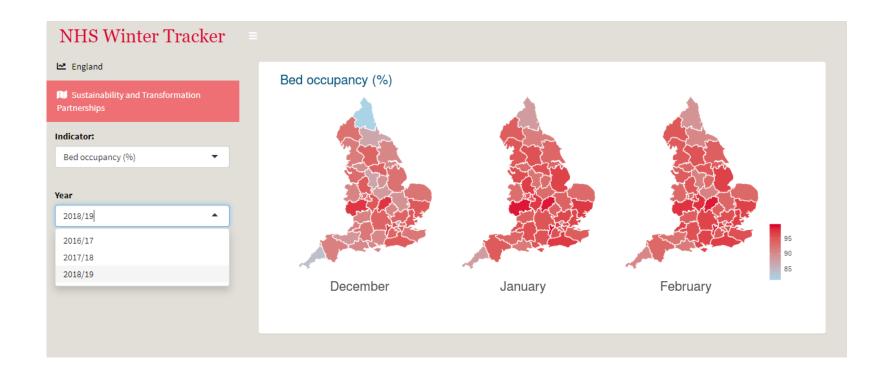
Shiny: national trends

compare to previous years





# Shiny: variation between local health systems





### What did we learn?

Even **simple** analyses involve lots of decisions that impact results and interpretability.

It's worth sharing the how AND the why.

# The NHS this winter: looking beneath the national view

14 March 2019

- Lucinda Allen
- Blog / Analytics and data / Quality of care

@LucindaRAllen



www.health.org.uk github.com/fiona-grimm medium.com/@fionagrimm



#### Using R to track NHS winter pressures

How we swapped 'copy and paste' for a reproducible and time-efficient workflow in R





### What did we learn?

Even **simple** analyses involve lots of decisions that impact results and interpretability.

It's worth sharing the how AND the why.

# The NHS this winter: looking beneath the national view

14 March 2019

- Lucinda Allen
- Blog / Analytics and data / Quality of care

@LucindaRAllen



www.health.org.uk github.com/fiona-grimm medium.com/@fionagrimm



#### Using R to track NHS winter pressures

How we swapped 'copy and paste' for a reproducible and time-efficient workflow in R





### What did we learn?

Even **simple** analyses involve lots of decisions that impact results and interpretability.

It's worth sharing the how AND the why.

# The NHS this winter: looking beneath the national view

14 March 2019

- Lucinda Allen
- Blog / Analytics and data / Quality of care

@LucindaRAllen



www.health.org.uk github.com/fiona-grimm medium.com/@fionagrimm



#### Using R to track NHS winter pressures

How we swapped 'copy and paste' for a reproducible and time-efficient workflow in R

